

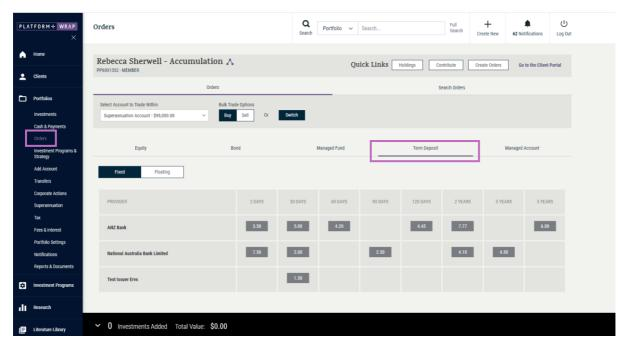
## Buying a Term Deposit

## Adviser guide only.

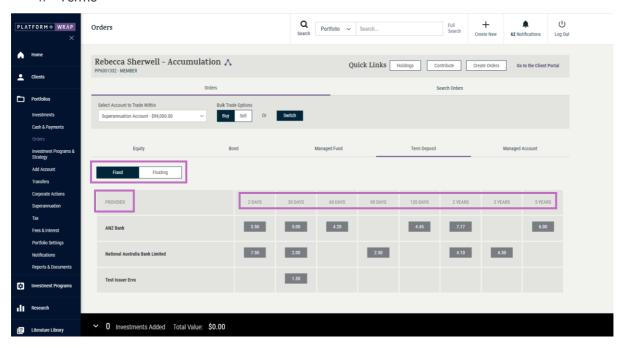
This guide provides instructions on how to buy into a Term Deposit.

\*Please note, this is currently only available for NAB. ANZ will be available in the future.

1. Click on Orders, Term Deposit

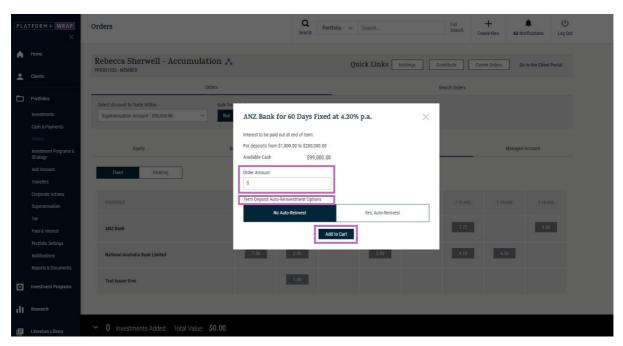


- 2. Select Fixed or Floating
- 3. Provider
- 4. Terms

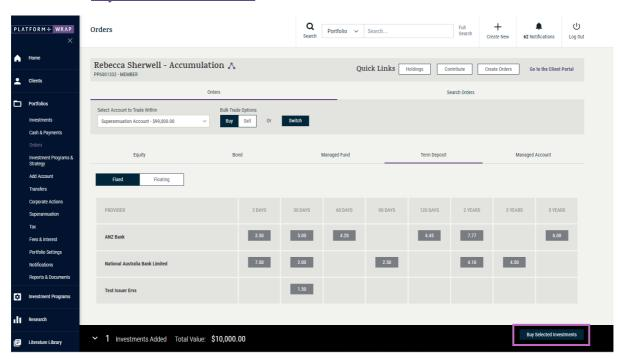




- 5. Enter order amount
- 6. Select deposit Auto-Reinvestment option
- 7. Click Add to Cart

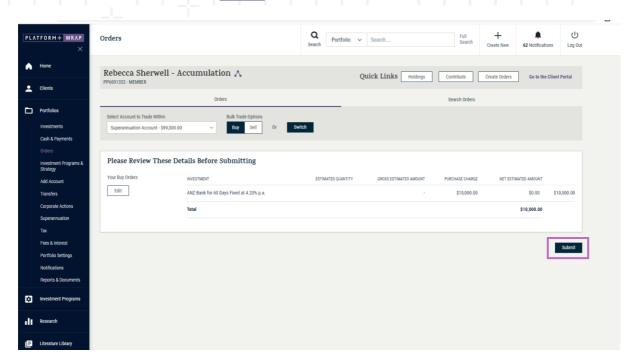


8. Click **Buy Selected Investments** 





9. Review Order - then click Submit



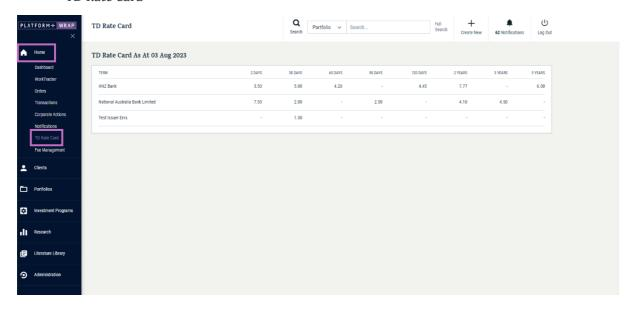


## Pro Tips:

- Term Deposits settle at noon each day
- Alterations in Term Deposits interest rates occur at noon

To view current Term Deposits available, please navigate to:

- Home
- TD Rate Card



Should you have any questions or require any additional information in relation to this guide, please contact the PlatformplusWRAP Support Team on 1300 191 952 or <a href="mailto:support@platformplus.com.au">support@platformplus.com.au</a>.